



© 2013 HUSCUER H PN 603951 01-13

Specifications subject to change without notice. Go to www.hustlerturf.com for most current specifications.

In 1964, Hustler invented the first zero-turn mower. While the rest of the world has played catch-up, our innovative spirit has kept us **TATE** at the front of the mower industry for nearly 50 years. Today we design

and build the fastest and

toughest zero-turn mowers in the commercial mowing industry. From the versatile TrimStar to the powerful Super-Z, when you mow with a *Hustler, you're riding a revolution.*

FIRST, WE **CHANGED EVERYTHING**

Hustler Turf Equipment was born of a simple need - a mower that would maneuver the irregular landscape of the family home - complete with bird baths, gardens, and winding front walkways.

The first Hustler was a compilation of mower parts and farm machinery, created by a genius named John Regier. Mr. Regier's mower cut grass and steered like no other. It could hug a flag pole or reverse directions at a fence line, with a turn radius of zero degrees. With this, the world's first zero-turn mower was born. And it changed everything.

When Mr. Regier brought his design to tractor cab manufacturer Excel Industries, the timing was perfect. He couldn't maintain production alone, and Excel was looking to expand its product line. When the folks at Excel saw the mower in action, they knew they had a product that would revolutionize the mowing industry. Under the direction of company president Roy Mullet, Excel began production of

Hustler mowers at its plant in Hesston, Kansas.

Since then, Hustler has become one of the leading turf care brands

in the world. Across the globe, the Hustler brand signifies innovation, quality and superior customer In addition to manufacturing the best-in-class mowers, Hustler is committed to providing a quality owner experience. Our mission is to provide the most dependable, useful, and time-saving products in turf care, while providing unmatched customer loyalty and the best warranty in the business.

> Hustler's experienced dealers are always ready to answer questions and provide expert service to every customer. The

growing Hustler family now includes more than 1,200 U.S. dealers and more than 40 distributors worldwide.

By continually evolving the Hustler line, we have grown from humble beginnings to a leader in the industry. Our mowers undergo regular redesigns and improvements under the guidance of innovative Excel engineers, always living up to the highest Hustler standards. With every mower our goal remains the same - to provide our customers with a dependable mower that will help them complete more work in less time.

Innovation and quality. That's how Hustler changed everything.



after-market farm equipment. that same year, he was Later, contracts were signed appointed the president with original equipment by the Board of Directors. manufacturers (O.E.M.s) of farm and construction equipment to provide needed cabs.

THE THREE EXCEL PIONEERS On the left, Ray Rilling, hydraulics expert, with company President Roy Mullet and John Regier, who brought the idea of the first up-front, independent drive-wheel-steering Hustler mower to Excel.

Constantly monitoring the market in the late 60's, cab manufacturing showed signs of change. Excel started to take a strong foothold into the turf and grounds market.

developed for a mower.

In the 1970s, Hustler switched from red to the signature yellow paint color.

1978 Model 275: The 275 firmly established our reputation for durability, dependability and longevity. The 275 permanently raised the bar for what would be expected of a Hustler mower.

first mowing company with a full range of for increased productivity.

1978 Model 285 showing its multi-seasonal versatility. 1985 Kent Henson named President.

> **1985** To increase mowing productivity and minimize costs was the rationale behind the Range Wing, the first tractor-mounted wide-area mowing system.

1985 Model 250 - the first rear discharge, mid-mount zero-turn rider. It featured a unique catching system which essentially could not plug.

THE MOST DEPENDABLE.

PRODUCTS IN TURF CARE."

USEFUL AND TIME-SAVING

its third generation

featured an innovative named President. The company is now into

1997 The ShortCut was a stand-up or sit-down zero-turn rider designed to be more compact and more productive.

1999 Our first commercial walk-behind mower was the Hydro Walkbehind - it steering system that is much 2000 Hustler Z; In May, * easier to learn and operate Hustler began to design a •

than traditional pistol-grip. Z-rider to compete in the marketplace. In September • of that same year, we 2001 In 2001. Hustler debuted the Hustler Z and came full circle when we began the modern era of introduced the FasTrak - a Hustler Turf Equipment.

2001 With the introduction the mowing industry.

of the Super Z, Hustler sped to a position of one of the leaders of

2008 Our first golf course greens mower Model 50.

reel mower was the Model 7700 fairway mower. Also introduced at that time, the walk-behind

turn mower

2008 Hustler Turf

first all electric zero-

introduced the world's

introduced the new system and VX4 deck

2010 Hustler Turf

TOUGHER, FASTER, SMOOTHER, WHY HUSTLER IS A BETTER MOWER





SMOOTHTRAK™ STEERING

It's what makes driving a Hustler a better experience. Our mowers have the smoothest and most precise steering in the industry. You'll glide around obstacles and make zero-radius turns with ease.



PARK BRAKE SYSTEM

Simple, convenient and patented system that automatically engages when you open the steering levers.



EASY SERVICE POINTS We

design our mowers with practicality in mind. Exposed access points make servicing a Hustler easier. Oil filter and drain can be tended with a single pan, with no danger of fluids spilling on belts.



STRONGER FRAME The Hustler frame is one solid part, from front fork to rear bumper. There are no bolts holding it together like our competitors' products.

THE OWNERSHIP EXPERIENCE

FOUR BENEFITS OF OWNING AND OPERATING HUSTLER MOWERS

WE LISTEN TO OUR CUSTOMERS

What do people want? Why do they want it? And how can we make it happen for them? We listen to the operators out in the field and we address the issues they face every day. Our streamlined production process allows us to make improvements and fix problems – quickly.

WE INTEGRATE EXCELLENCE

Our deck team studies, tests and engineers the best designs for cutting grass and dispersing clippings. Our power train team mounts the best engines, transmissions and pumps on our mowers. Then our integration team brings it all together, assuring you that all systems work seamlessly. We're all specialists with a common goal: delivering the best mower in the world to our customers.

HUSTLER MOWERS ARE TOUGH. AND THEY PROVE IT

Once we've designed a mower we love, we start abusing it. We rigorously test every model, leaving nothing to chance. Our mowers meet our self-imposed expectations that are higher than industry standards. Hustler owners can rely on their mowers to be the toughest, most dependable in the

Our testing includes:

- Shake test
- Engine diagnostics
- Stress tests
- Projectile tests

Noise testing

ROPS certification

- Safety tests Mow quality
- Field testing

THE HUSTLER OWNER EXPERIENCE When you buy a Hustler, you're buying a deluxe experience. We want our customers to have the best mower and we'll do what it takes to keep them coming back. Hustler sales and service personnel are experts on our machines. Best of all, when you buy a Hustler you always have a go-to dealer network if you ever have a question about your mower. We may be in the mower business, but the most important thing we build is relationships.



RESIDENTIAL



THE GAME CHANGER.

Raptor

Ask a team of Hustler engineers to rethink the capabilities of a zero-turn mower and the result is an innovative new machine we call the Raptor. Engineered from the ground up, the Raptor packs more performance, more reliability, more legendary Hustler features into its simple design than any other mower in its class. Who but Hustler would go the extra mile to incorporate the dependability of a welded steel deck, or a heavy-duty fabricated frame into such a competitively priced mower? But there's no mistaking its pedigree. From its front cross beam and caster forks to its SmoothTrakTM steering and patented park brake system, the Raptor is every inch a Hustler.





CONFIGURATION QUICK GUIDE

RAPTO			
ENGINE	HP	DECK SIZE	DISCHARGE
KAWASAKI FR651	21.5 HP	42	SIDE
KAWASAKI FR691	23 HP	52	SIDE

Kawasaki Critical Power engines deliver at least 98% of rated horsepower and are SAE Certified. All the power you expect from the engines you trust to get the job done.

ACCESSORIES

Mulch Kit Steering Extension Kit Flex Forks™ Light Kit Hour Meter 2 Bag Catcher

WHAT'S IN A NAME Excel Industries christened it's zero-turn mowers "Hustler," a name belonging to the B-58 fighter-bomber. Because of the unique characteristics of the zero-turn mower and its potential impact on the mowing industry, it was important to have a name that carries a message, not unlike the B-58. It's fast. It's powerful. It's a Hustler.

See your local Hustler dealer for complete warranty information.







ENJOY
THE RIDE.

The Hustler Sport is a zero-turning, grasseating blast. With SmoothTrak[™] steering, there is no tree it will not hug, no corner it will not conquer. Designed for homeowners who want a great value, the Sport turns the chore of mowing into an afternoon delight. Yet underneath its peppy spirit lies a rugged workhorse. The Sport's steel frame and welded deck are the toughest in its class. It boasts the power to turn the most challenging yard into a perfectly cut sea of green. And with its incredible durability, you'll spend more time enjoying your lawn and less time taking care of your lawn mower. With a Hustler Sport, mowing has never been such a treat.



"I love this Sport. For an average home owner with an acre or less it is THE answer. Small in physical size but big on power and cutting ability. Solid as a rock and the low seat height is a plus. All I can say is NO REGRETS!"

- P. Hammons, South Bend, IN

Less parts which equals less headaches. Simple to use, simple to maintain



L I M I T E D WARRANTY

RESIDENTIAL



CONFIGURATION QUICK GUIDE

SPORT			
ENGINE	HP	DECK SIZE	DISCHARGE
KAWASAKI FR541	15 HP	42	SIDE
KAWASAKI FR600	18 HP	48	SIDE
KAWASAKI FR651	21.5 HP	54	SIDE

Kawasaki Critical Power engines deliver at least 98% of rated horsepower and are SAE Certified. All the power you expect from the engines you trust to get the job done.

ACCESSORIES

Mulch Kit
2-Bag Catcher
Light Kit
Steering Extension Kit
Hour Meter
Containment Kit (48" & 54" only)

GREAT PEOPLE
MAKE GREAT
MOWERS

It's no coincidence that our particular workforce is responsible for Hustler's success. Hustler employees are not cogs on an assembly line; they're artisans, each practicing his or her specific craft. Our people thrive in Hustler's innovative environment. The proof is in Hustler's incredible track record of employee longevity. The people who put your mower together have an average of 8 years experience with only a four percent turnover rate. Almost a fifth of our workforce has been here 20 years or more. Every day, they work with a passion towards our mission. Through innovation, craftsmanship and hard work, the people at Hustler produce better mowers than anyone.

See your local Hustler dealer for complete warranty information.



FasTrak

MOWING COMES HOME.

This isn't your neighbor's mower ... though he'll wish it were. The Hustler FasTrak™ has all the strength, durability and power needed for commercial use. As proof, we offer a remarkable 4-year limited residential warranty plus limited lifetime warranties on the frame and leading edge of the deck. That's a serious mower. But we designed the FasTrak with the homeowner in mind. Even though the frame is forged of heavy-duty steel, the zero-radius SmoothTrak[™] steering is easy to use and will edge your flower bed with the finesse of a gardener. Its power makes quick work of the most expansive lawns. Yet it's comfy enough for the most discriminating operator. Once you drive a FasTrak, mowing will never be the same.

FERR

"The mower is one of the greatest I've ever owned. My (other brand) is like a toy compared to the FasTrak, so I know it will be my last mower. I can cut my lawn in 50 minutes now. It was taking 3-1/2 hours to cut my lawn with my other mower!"

- J. McCallum, Macon, GA





CONFIGURATION **QUICK GUIDE**

FASTRAK				
MODEL	HP	DECK SIZE	DISCHARGE	
KAWASAKI FS651	22 HP	48	SIDE	
KAWASAKI FS691	23 HP	54	SIDE	
KAWASAKI FS730	24 HP	60	SIDE	

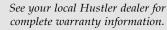
Kawasaki Critical Power engines deliver at least 98% of rated horsepower and are SAE Certified. All the power you expect from the engines you trust to get the job done.

ACCESSORIES

Mulch Kit 2-Bag Catcher Flex Forks™ Light Kit Stripe Kit Steering Extension Kit

WE'RE SERIOUS.

When it comes to building quality grade mowers, we don't mess around. We build our mowers to the highest standards - using the toughest parts and our own industry-leading, proprietary technology. Then we integrate every system to make the smoothest-riding and most dependable mower on the market. If you demand a quality product for a competitive price, look no further, get a Hustler.





L I M I T E D WARRANTY 400 ₩ HOUR COMMERCIAL





HUSTLER FLEXES
ITS MOWER MUSCLES.

Are you ready for the most dominant machine on the block? The FasTrak™ Super Duty is a true commercialgrade mower, built for the homeowner who wants more of everything: more horsepower, wide tires, a welded steel deck and neighborhood bragging rights. The Super Duty has it all, and can do it all. SmoothTrak steering makes operating a breeze – from zero-turn in tight spaces to covering straightaways at an industry-setting 8 mph. Most important, the FasTrak Super Duty delivers a professional cut every time.

FESTER BUTY

"I mow four acres of pasture and my two acre lawn. This ZTR does an outstanding job and has cut my mowing time in half! This mower performed the best without bogging down when it encountered taller grass. I whole heartedly recommend this mower. It is a real joy to operate."

- R. Reuter, Mulvane, KS

Easy to use cutting height adjustment ensures perfect cut height everytime

SmoothTrak[™] steering with patented automatic park brake system Kawasaki FX Premium Seat springs, Commercial Duty Engines adjustable seat with arm 3 year warranty rests come standard Premium rubberized discharge chute spreads clippings farther and more evenly for superior after-cut apperance 20" drive tires, 13" caster tires Toughest frame, front forks and deck in the industry Heavy duty welded steel decks

Standard foldable

certified ROPS and seat belt



CONFIGURATION QUICK GUIDE

FASTRAK SUPERDUTY ENGINE HP DECK SIZE DISCHARGE KAWASAKI FX600 19 HP 36,42 SIDE KAWASAKI FX691 22 HP 48 SIDE KAWASAKI FX730 23.5 HP 54 SIDE KAWASAKI FX730 23.5 HP 60 SIDE

Kawasaki Critical Power engines deliver at least 98% of rated horsepower and are SAE Certified. All the power you expect from the engines you trust to get the job done.

ACCESSORIES

Mulch Kit
2-Bag Catcher
Steering Extension Kit
Flex Forks™
Light Kit
Stripe Kit
Hitch Kit (36"/42")
Catcher Adapter Kit

See your local Hustler dealer for complete warranty information.



R 2 HOUR

COMMERCIAL

LIMITED

LIFETIME WARRANTY

FRAME & LEADING EDGE OF DECK



At Hustler, American workers build the best mowers on Earth. From engineering to assembly to our trademark yellow finish, we do it all from our headquarters in the Heartland. We combine the American innovative spirit with a do-it-right ethic to produce the best zero-turn mower money can buy. That's the way we've done it for nearly 50 years, and we plan to keep it that way.



COMMERCIAL



- VERSATILITY Adjustable front inner wall allows deck performance to be optimized for all grass conditions and seasons.
- VELOCITY The progressively larger tunnel in front of the blades, and a wider discharge opening, moves grass through the deck faster resulting in greater discharge dispersion.
- VOLUME Higher air and grass volume throughput results in less material carried in the cutting chambers. This allows for higher ground speed without compromising cut quality.
- VACUUM The grass is lifted more effectively. This results in a crisp, clean cut and appearance every time.

"I demo'd at least 5 other models before deciding to purchase my Super Z a year ago. The VX4 Deck was and is one of the main features that far exceeds all othe models. It doesn't matter if the grass I am cutting is tall, short, wet or dry, the cut is flawless the first time. With my lawn care business, that kind of performance is exactly what I need to grow my bottom line!"

HUSTLER DECK
TECHNOLOGY IS A CUT
ABOVE THE INDUSTRY



THE SUPER Z, DIESEL Z, ATZ & X-ONE BOAST VX4 TECHNOLOGY

- (A) .375 thick discharge plate braces the discharge opening from impact
- **B** 7 gauge top doublers (spindle reinforcement) .42 mount thickness
- © .25 thick ribs provide continuous front-to-back bracing
- Increased idler and drive pulley diameters to accommodate higher horsepower engines
- **(E)** 7 gauge outside wrappers (skirt)
- F 11 gauge bottom doubler ties spindle mounts together to resist spindle impacts
- **G** .375" thick anti-scalp wheel mounts

- Front wall box section creates a side-to-side (lateral) beam that resists front impacts and keeps deck flat. Anti-scalp wheel pockets are heavily reinforced to protect anti-scalp wheels and deck.
- Replaceable rubberized skid-pad
- (J) Standard recessed anti-scalp wheels
- K Adjustable inner-wall baffles
- L Industrial ductile-iron spindle with 1.5" shaft diameter
- Larger discharge opening with high density rubberized discharge chute for greater discharge dispersion
- N Optional anti-scalp wheels (not shown here)
- Large tunnel in front of the blades increases discharge capacity

REAR DISCHARGE DECK

- Limited Lifetime warranty on the leading edge of the decks. See dealer for details.
- 54" and 60" available on X-ONE model and 60" and 72" available on Diesel Z, Super Z & Super Z HyperDrive models.
- Industry exclusive counter rotating blade for the best finish appearance in it's class.
- Dual trim capabilities for increased productivity and greater protection from thrown objects.
- Deck is noticeably quieter in operation.
- Rear discharge requires less horsepower to operate because clippings are not being passed through each blade.
- Same durable construction Hustler is known for.
- Heavy duty ductile iron spindles with sealed bearings for unmatched durability and life.





WITH THE TRIMSTAR
HYDRO, WE
DEFINITELY WALK
THE WALK

The TrimStar[™] is the most innovative walkbehind machine in the professional mowing
industry. Our patented H-Bar[™] steering is
the easiest-to-use walk-behind system in
the field, reducing operator fatigue. The
TrimStar is a unique machine on it's own, but
it can fit nicely in a fleet when operators have
hard to reach places that pose problems for
conventional riding mowers. When it comes to
commercial mowing, we walk the walk.





CONFIGURATION **QUICK GUIDE**

TRIMSTAR						
ENGINE	HP	DECK SIZE	DISCHARGE			
KAWASAKI FS481	14.5 HP	36	SIDE			
KAWASAKI FS541	15 HP	48	SIDE			
KAWASAKI FS600	18.5 HP	54	SIDE			
KAWASAKI FS691 ES*	23 HP	54	SIDE			

* Electric Start

Kawasaki Critical Power engines deliver at least 98% of rated horsepower and are SAE Certified. All the power you expect from the engines you trust to get the job done.

ACCESSORIES

Mulch Kit

Deck Mounted Catcher

Pneumatic Tires

Wavy Mulch Blades

Gator™ Blades

Catcher Adapter Kit

Compatible with after market sulkies and trailers.

FOR MORE INFORMATION AND SPECIFICATIONS VISIT

See your local Hustler dealer for complete warranty information.











Every lawn care professional needs at least one mower he can always count on to "get it done." The X-ONEi is that mower. While its zeroturn agility lets you turn on a dime, Hustler reliability and ease-of-service ensure that you also turn a profit. The X-ONEi comes equipped with a 52" or 60" commercial-grade deep deck for a bigger bite with every pass. Built on a large, rugged frame and equipped with fullsize seat, 24" drive tires, commercial-duty transmissions and your choice of two industry proven Kawasaki FX engines, the X-ONEi can make quick work of even the toughest turf. The lawn mowing entrepreneur knows there's a world out there just waiting to be mowed. And the X-ONEi is just the machine to do it!







CONFIGURATION **QUICK GUIDE**

X-ONE	Ī		
ENGINE	HP	DECK SIZE	DISCHARGE
KAWASAKI FX691	22 HP	52	SIDE
KAWASAKI FX730	23.5 HP	60	SIDE

Kawasaki Critical Power engines deliver at least 98% of rated horsepower and are SAE Certified. All the power you expect from the engines you trust to get the job done.

ACCESSORIES

Mulch Kit Suspension Kit for Seat Steering Extension Kit Wavy Mulch Blades

Semi-Pneumatic Tires Light Kit Flex Forks™

Gator™ Blades

FOR MORE INFORMATION AND SPECIFICATIONS VISIT

See your local Hustler dealer for complete warranty information.



LIFETIME WARRANTY FRAME & LEADING EDGE OF DECK



PROFESSIONAL PERFORMANCE DAY IN AND DAY OUT



We designed the X-ONE[™] mainframe with heavy-gauge tubing for strength. Then we narrowed the body, allowing the X-ONE to carry three different deck sizes to meet any user's needs. With a top speed of 11 mph, the X-ONE makes quick work of the largest jobs.

With VX4[™] deck technology and SmoothTrak[™] Steering, you get an ultra-clean cut and the famous Hustler feel, unparalleled in the zero-turn industry.



"This machine has an incredible cut. In our region, we experience heavy morning dew and as a contractor, it was great to have a machine that worked well in all conditions. The VX4 outshined our other units hands down. On rain days, I would give the guys the day off, just so I could take out the Hustler and leave the 'competitor' on the trailer."

- D. Wimble, Moretown, VT





CONFIGURATION QUICK GUIDE

X-ONE			
ENGINE	HP	DECK SIZE	DISCHARGE
KAWASAKI FX691	22 HP	48	SIDE
KAWASAKI FX691	22 HP	54	REAR
KAWASAKI FX730	23.5 HP	54	SIDE
KAWASAKI FX850	27 HP	54	SIDE
KAWASAKI FX730	23.5 HP	60	SIDE/REAR
KAWASAKI FX850	27 HP	60	SIDE
KOHLER EFI	29 HP	60	SIDE

Kawasaki Critical Power engines deliver at least 98% of rated horsepower and are SAE Certified. All the power you expect from the engines you trust to get the job done.

ACCESSORIES

Mulch Kit Semi-Pneumatic Tires
3-Bag Catcher Suspension Kit for Seat
BacVac Catcher Light Kit
Steering Extension Kit Stripe Kit
Wavy Mulch Blades Hitch Kit
Gator™ Blades Sand Kit

Flex Forks™

Rear Anti-Scalp Wheels

Catcher Adapter Kit









See your local Hustler dealer for complete warranty information.



LIMITED
LIFETIME WARRANTY
FRAME & LEADING EDGE OF DECK



SuperZ

MOWING THE PATH
THE OTHERS FOLLOW.

Our introduction of the Super Z was a turning point for the industry as well as for Hustler. The marketplace recognized this machine as something unique among performance mowers. Belying its muscular frame was a combination of speed, precision and zero-turn dexterity previously unheard of in this category of mower. Now Hustler has redesigned the Super Z. Sure it's still powered by heavier-duty pumps and motors than any other mower in its class. Sure it's still one of the finest examples of dedicated product development and engineering in the mower industry. Sure it still comes equipped with our VX4 deck technology that optimizes cutting and discharge in every type of grass. And our industry-leading warranty proves we're still as confident of your satisfaction as we are of our mower. But along with everything the marketplace loved about the original, our redesigned Super Z comes with something even more surprising. A lower price. Simply put, the new Hustler Super Z delivers more... for less.





CONFIGURATION QUICK GUIDE

SUPER	SUPER Z				
ENGINE	HP	DECK SIZE	DISCHARGE		
KAWASAKI FX850	27 HP	60, 72	SIDE		
KAWASAKI FX850	27 HP	60, 72	REAR		
KAWASAKI FX1000	35 HP	60, 66, 72	SIDE		
KAWASAKI FX1000	35 HP	72	REAR		

Kawasaki Critical Power engines deliver at least 98% of rated horsepower and are SAE Certified. All the power you expect from the engines you trust to get the job done.

ACCESSORIES

Mulch Kit Semi-Pneumatic Tire Hydraulic Deck Lift Kit Light Kit Stripe Kit Gator™ Blades Flex Forks™

3-Bag Catcher BacVac Catcher Steering Extension Kit Wavy Mulch Blades Sand Kit

Catcher Adapter Kit

Rear Anti-Scalp wheels



LIMITED LIFETIME WARRANTY FRAME & LEADING EDGE OF DECK

54" and 60" available on X-ONE model and 60" and 72" available on Diesel Z, Super Z & Super Z HyperDrive models.



43



INDUSTRIAL



DIESEL POWER TO DO ANY JOB.
HUSTLER QUALITY TO DO ANY JOB BETTER.



The Hustler ZTM Diesel has high-torque power for a wide variety of needs. It's clean, compact design is much more compact than competitive units. The over-center, rubberized discharge chute folds up out of the way. With its engine mounted sideways, this zero-turn mower offers superior serviceability as well as the simplest maintenance in the industry. A wide stance and low center of gravity give this mower unmatched stability and with a top speed of 12 mph, you'll get the job done fast!

FISEE/Z DIESEL

TECHNOLOGY

"I've had a great experience with the Hustler Diesel Z. I cut about 15 acres and the cut is excellent. I tried a competitive model and it was a good machine but the cut quality didn't come close to the Hustler."

- W. Bissonette, Williston, FL





CONFIGURATION QUICK GUIDE

DIESE	LZ		
ENGINE	HP	DECK SIZE	DISCHAR
SHIBAURA	25 HP	54, 60, 72	SIDE
SHIBAURA	25 HP	60, 72	REAR

Kawasaki Critical Power engines deliver at least 98% of rated horsepower and are SAE Certified. All the power you expect from the engines you trust to get the job done.

ACCESSORIES

Mulch Kit

Hydraulic Deck Lift Kit

Steering Extension Kit

Wavy Mulch Blades

Gator™ Blades

Rear Anti-Scalp wheels

Beacon Kit

Sand Kit

Semi-Pneumatic Tire

Light Kit

Stripe Kit

Hitch Kit

Flex Forks™

Hour Meter

Flasher Kit

ENJOY THE BENEFITS OF



VERSATILITY
VELOCITY
VACUUM
VOLUME



See your local Hustler dealer for complete warranty information.



LIMITED

LIFETIME WARRANTY

FRAME & LEADING EDGE OF DECK



ATZ

KING
OF THE HILL

"Don't try this with your zero-turn mower!" By integrating our patented SmoothTrakTM steering and a potent 35 hp Kawasaki FX engine into its clean, compact design, the Hustler ATZ ("All Terrain Z") brings zero-turn mowing efficiency to an even higher level. With its extended frame, special 24" bar-tread tires, and a combination of wheel weights and added frame weights, the remarkable Hustler ATZ delivers mowing flexibility that's tough to match. You get a sure footing and uniform cut every time, even on slopes up to 25 degrees! If slopes are on your job list, nothing compares to the agility, speed and efficiency of the Hustler ATZ. Trees, obstacles, square corners and tight circles are no hill for a climber!







CONFIGURATION QUICK GUIDE

ENGINE HP DECK SIZE DISCHARGE

Kawasaki FX1000 35 HP

Kawasaki Critical Power engines deliver at least 98% of rated horsepower and are SAE Certified. All the power you expect from the engines you trust to get the job done.

ACCESSORIES

Mulch Kit

Hydraulic Deck Lift Kit Steering Extension Kit Wavy Mulch Blades Rear Anti-Scalp wheels Sand Kit Pneumatic Tire Light Kit Stripe Kit Gator™ Blades Weight Kit

ENJOY THE BENEFITS OF



VERSATILITY
VELOCITY
VACUUM
VOLUME



See your local Hustler dealer for complete warranty information.



L I M I T E D

LIFETIME WARRANTY

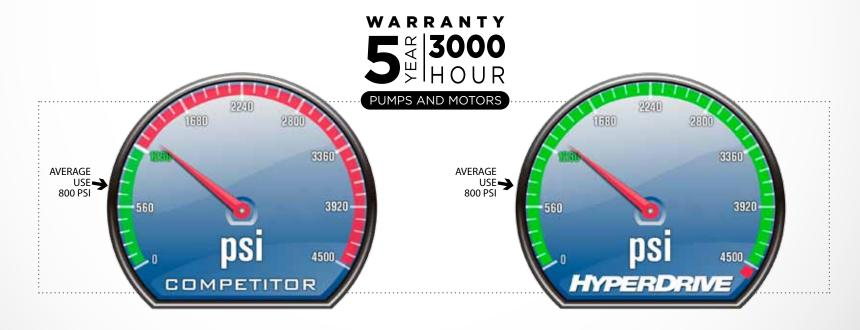
FRAME & LEADING EDGE OF DECK



TRY TO PUSH IT TO THE LIMIT. WE DARE YOU.


While regular intense use will break down other mowers' parts, the HyperDrive system is engineered to handle thousands of hours of the toughest jobs without degrading.

While others are red-lining, the Super Z is comfortably cruising. We've added a bigger reservoir with new slipper-piston pumps to make our Hustler Industrial-Grade mowers the most durable in the industry.



UNDER AVERAGE USE OF 800 PSI, COMPETITIVE UNITS ARE WORKING 356% HARDER THAN OUR HYPERDRIVE™ HYDRAULIC SYSTEM.

SIX REASONS THAT MAKE THE HYPERDRIVE SYSTEM INDUSTRIAL



- PUMPS Sauer Danfoss DDC-20.
 Two variable displacement, industrial grade slipper piston pumps. Each pump powers one drive-wheel. All stainless-steel, high-pressure lines with Parker SealLok™ O-Ring Face-Seal fittings.
- 2 WHEEL MOTORS Parker TG0280 utilizing a patented extra heavy duty torque link with a 60:40 spline geometry. The wheel motor has an added pressurized shuttle that routes hot oil to the cooling system, regulating temperatures for increased life and performance.
- Oll COOLER High capacity 3" thick, 10" x 10" aluminum oil cooler with filter screen.
- FAN 12 volt, 9" fan with an integrated shroud pulls air through 100% of the oil cooler surface.
- RESERVOIR Large 3 US gal. (11.36 L) with easy maintenance threaded filter and drain plug. Increased micron count filter for cleaner running system.
- motor has an added pressurized shuttle that routes hot oil to the cooling system, regulating temperatures for increased life and performance.



HARD TO BE HUMBLE WHEN YOU'RE PERFECT



When we developed our Super Z, we created a machine that was in a class by itself. Now it has a partner. Or more precisely, a big brother. Introducing the Super Z HYPER-DRIVE™. Here is the Hustler Super Z on steroids. Powered by our innovative HYPER-DRIVE hydro system featuring heavier-duty pumps and motors and an oversized reservoir, the Super Z HD operates at an average 18% of capacity compared with competing mowers' 64%. So while commercialgrade mowers are giving their all just to keep up, our Super Z HD isn't even breaking a sweat. Unsurpassed in strength and durability, the Super Z HD is backed by an equally unsurpassed 5 year/3000 hour warranty on pumps and motors. With patented SmoothTrakTM steering, oversized front caster bearings and big 26" rear tires, here is a machine that at 16 mph can literally run circles around other mowers, even while commanding the optional 72" deck. If you're looking for a mower that defines high-performance industrial-grade mowing, it just doesn't get any better than this.





16 mph!

Over-sized front caster bearing for the most durable handling in the industry



CONFIGURATION QUICK GUIDE

SUPER Z HD				
ENGINE	HP	DECK SIZE	DISCHARGE	
KAWASAKI FX850	27 HP	60, 72	SIDE	
KAWASAKI FX850	27 HP	60, 72	REAR	
KAWASAKI FX1000	35 HP	60, 72	SIDE	
KAWASAKI FX1000	35 HP	72	REAR	

Kawasaki Critical Power engines deliver at least 98% of rated horsepower and are SAE Certified. All the power you expect from the engines you trust to get the job done.

ACCESSORIES

Mulch Kit 3-Bag Catcher BacVac Catcher Steering Extension Kit Wavy Mulch Blades Sand Kit Semi-Pneumatic Tire Hydraulic Deck Lift Kit Light Kit Stripe Kit Gator™ Blades Flex Forks™

Rear Anti-Scalp wheels

See your local Hustler dealer for complete warranty information.





LIMITED LIFETIME WARRANTY FRAME & LEADING EDGE OF DECK



HALF A CENTURY OF HUSTLER ENGINEERING COMES STANDARD.

Super 104

Face it, you've got a lot of grass to mow. And you're thinking all-wheel drive diesel is the way to go. Think again.

Want to compare performance? You know what the diesel can do. Ours? It can do it faster. That's because the Hustler Super 104 starts with zero-turn agility and a lower profile. That means our machine can zip under trees and around obstacles, through square corners and over uncut turf at up to 11 mph, thanks to an air-cooled 35 hp Kawasaki FX engine. The result is an even, seamless blanket of green, taken in quick, clean sweeps of 104" at a time. You have to admit that's the kind of performance even a diesel believer can appreciate.

Now, want to compare cost? Truth is, there's no comparison.





CONFIGURATION QUICK GUIDE

104	,	
HP	DECK SIZE	DISCHARGE
35 HP	104	REAR
38 HP	104	REAR
	HP 35 HP	35 HP 104

* CA only

Kawasaki Critical Power engines deliver at least 98% of rated horsepower and are SAE Certified. All the power you expect from the engines you trust to get the job done.

ACCESSORIES

Mulch Kit Light Kit Wavy Mulch Blades Flex Forks™

Semi-Pneumatic Tire Steering Extension Kit Gator™ Blades Anti-Scalp Kit

See your local Hustler dealer for



LIMITED LIFETIME WARRANTY ON THE FRAME



63

uper 104



IEM	Warranty	OR 2 year, no hour limit - limited 5 year, 500 hour - limited Lifetime, on frame - limited	OR 3 year, no hour limit - limited 5 year, 500 hour - limited 5 year, 3000 hour - pumps and motors Lifetime, frame and leading edge of deck - limited	
	Engine Configurations	35hp Kawasaki FX1000 38hp Kohler CV980 (CA only)	27hp Kawasaki FX850 35hp Kawasaki FX1000 38hp Kohler CV980 (CA only)	
	Air Filter	Heavy-duty air cleaner to extend the service interval for excessive, dirty applications and improved performance	Heavy-duty air cleaner to extend the service interval for excessive, dirty applications and improved performance	
E SYS	Park Brake	Patented, integrated into steering levers	Patented, integrated into steering levers	
TRACTION DRIVE SYSTEM	Drive Tires	26 x 12 – 12, turf tread	26 x 12 – 12, turf tread	
	Caster Tires	15 x 6.0 – 6, rib tread, pneumatic	13 x 6.50 – 6, rib tread, pneumatic	
	Fuel Capacity	12 US gal (45.4 L)	12 US gal (45.4 L)	
	Drive System	Dual hydrostatic. Industry exclusive, industrial duty, slipper piston pumps. Hot oil shuttle for continuous cool oil supply. Transmission drive (oil) cooler w/ fan for increased system life. Sauer Danfoss DDC-20 pumps and Parker TG0360 high torque wheel motors.	Dual hydrostatic. Industry exclusive, industrial duty, slipper piston pumps. Hot oil shuttle for continuous cool oil supply. Transmission drive (oil) cooler w/ fan for increased system life. Sauer Danfoss DDC-20 pumps and Parker TG0280 high torque wheel motors.	
	Ground Speed	Forward 0-11 mph (0-17.7 kph) Reverse 0-7.5 mph (0-12.07 kph)	Forward 0-16 mph (0-25.7 kph) Reverse 0-7.5 mph (0-12.07 kph)	
	Cutting Widths	104" Rear-discharge	60" & 72" Side-discharge / 60" & 72" Rear-discharge	
	Discharge Chute	High density, rubberized	High density, rubberized	
	Deck System	Hydraulics raise and lower decks. 1/4 in increments from 1 in to 5.5 in (2.55 cm to 13.97 cm)	Foot-operated deck height adjustment. 1/4 in increments from 1 in to 5.5 in (2.55 cm to 13.97 cm)	
MOWING DECKS	Blades	Heavy-duty, heat-treated, low sail steel Fusion™ blades. 23.86 in x 2.50 in x .203 in blade, CW cut 23.86 in x 2.50 in x .203 in blade, CW cut 20.50 in x 2.50 in x .203 in blade, CW cut 20.50 in x 2.50 in x .203 in blade, CW cut	Heavy-duty, heat-treated, high-lift steel Fusion™ blades. 60 in: 20.50 in x 3.00 in x .250 in blade, extra high sail 72 in: 24.50 in x 3.00 in x .250 in blade, extra high sail	
MO	Spindle Housing	Ductile iron casting with steel shafts and sealed ball bearings	Ductile iron casting with steel shafts and sealed ball bearings	
	Blade Tip Speed	Rear-Discharge 15,800 fpm	Side-Discharge Rear-Discharge 60 in: 18,630 fpm 60 in: 18,630 fpm 72 in: 18,530 fpm 72 in: 18,040 fpm	
	Seat	Grammar suspension seat with isolators.	Michigan suspension seat with armrests. Fore and aft adjustment. OR Optional Grammar suspension seat with isolators.	





	Warranty	2 year, no hour limit - limited 5 year, 500 hour - limited Lifetime, frame and leading edge of deck - limited	2 year, no hour limit - limited 5 year, 500 hour - limited Lifetime, frame and leading edge of deck - limited
	Engine Configurations	35hp Kawasaki FX1000	25hp Shibaura, 3 Cyl Diesel
TEM	Air Filter	Heavy-duty air cleaner to extend the service interval for excessive, dirty applications and improved performance	Heavy-duty air cleaner to extend the service interval for excessive, dirty applications and improved performance
E SYS	Park Brake	Patented, integrated into steering levers	Patented, integrated into steering levers
TRACTION DRIVE SYSTEM	Drive Tires	60 in: 26 x 12 – 12, bar tread	54 in: 24 x 9.5 – 12, turf tread 60" & 72": 24 x 12 – 12, turf tread
RACTI	Caster Tires	13 x 6.50 − 6, smooth tread, semi-pneumatic	13 x 6.50 – 6, rib tread, pneumatic
-	Fuel Capacity	12 US gal (45.4L)	14.4 US gal (54.5L)
	Drive System	Dual hydrostatic. Industry exclusive, industrial duty, slipper piston pumps. Hot oil shuttle for continuous cool oil supply. Transmission drive (oil) cooler w/ fan for increased system life. Sauer Danfoss DDC-20 pumps and Parker TG0360 high torque wheel motors.	Dual hydrostatic. Hydro-Gear Series PY 21cc pumps and Parker TG0335 high torque wheel motors.
	Ground Speed	Forward 0-10 mph (0-16 kph) Reverse 0-6 mph (0-9.7 kph)	Forward 0-12 mph (0-19.3 kph) Reverse 0-7 mph (0-11 kph)
	Cutting Widths	60" Side-discharge	54", 60" & 72" Side-discharge / 60", 72" Rear-discharge
	Discharge Chute	arge Chute High density, rubberized High density,	
	Deck System	Foot-operated deck height adjustment. 1/4in increments from 1 in to 5.5 in (2.55 cm to 14 cm)	Foot-operated deck height adjustment. 1/4in increments from 1 in to 5.5 in (2.55 cm to 14 cm)
MOWING DECKS	Blades	Heavy-duty, heat-treated, high-lift steel Fusion™ blades. 60 in: 20.50 in x 3.00 in x .250 in blade, extra high sail	Heavy-duty, heat-treated, high-lift steel Fusion™ blades. 54 in: 18.50 in x 3.00 in x .203 in blade, extra high sail 60 in: 20.50 in x 3.00 in x .203 in blade, extra high sail 72 in: 24.50 in x 3.00 in x .230 in blade, extra high sail
MO	Spindle Housing	Ductile iron casting with steel shafts and sealed ball bearings	Ductile iron casting with steel shafts and sealed ball bearings
	Blade Tip Speed	Side-Discharge 60 in: 18,630 fpm	Side-Discharge Rear-Discharge 54 in: 18,322 fpm 60 in: 18,200 fpm 60 in: 18,260 fpm 60 in: 18,200 fpm 72 in: 18,890 fpm 72 in: 18,240 fpm
	Seat	Molded vinyl suspension seat with armrests. Fore and aft adjustment.	Molded vinyl suspension seat with armrests. Fore and aft adjustment.

Full spec sheets availabe at www.hustlerturf.com





TRACTION DRIVE SYSTEM	Warranty	OR 2 year, no hour limit - limited 5 year, 500 hour - limited	OR 2 year, no hour limit - limited 5 year, 500 hour - limited
		Lifetime, frame and leading edge of deck - limited	Lifetime, frame and leading edge of deck - limited
	Engine Configurations	27hp Kawasaki FX850 35hp Kawasaki FX1000 25.5hp Kawasaki FX801 (CA only)	22hp Kawasaki FX691 27hp Kawasaki FX850 23.5hp Kawasaki FX730 29hp Kohler Command EFI
	Air Filter	Heavy-duty air cleaner to extend the service interval for excessive, dirty applications and improved performance	Heavy-duty air cleaner to extend the service interval for excessive, dirty applications and improved performance
	Park Brake	Patented, integrated into steering levers	Patented, integrated into steering levers
	Drive Tires	24 x 12 – 12, turf tread	48, 54 in: 24x 9.5 – 12, turf tread 60 in: 24 x 12 – 12, turf tread
TRAC	Caster Tires	13 x 6.50 – 6, rib tread, pneumatic	13 x 6.5 – 6, rib tread, pneumatic
	Fuel Capacity	12 US gal (45.43 L)	10.3 US gal (38.9 L)
	Drive System	Dual hydrostatic. Hydro-Gear Series PY 21cc pumps and Parker TG0310 high torque wheel motors. Hydraulic oil cooler with fan and hot oil shuttle keep transmission cool in demanding conditions.	Dual hydrostatic. Hydro-Gear Series PK 12cc pumps and Parker TF0240 high torque wheel motors.
	Ground Speed	Forward 0-13 mph (0-20.9 kph) Reverse 0-7 mph (0-11.3 kph)	Forward 0-11 mph (0-17.7 kph) Reverse 0-6 mph (0-9.66 kph)
	Cutting Widths	60", 66" & 72" Side-discharge / 60", 72" Rear-discharge	48", 54" & 60" Side-discharge / 54" & 60" Rear-discharge
MOWING DECKS	Discharge Chute	High density, rubberized	High density, rubberized
	Deck System	Foot-operated deck height adjustment. 1/4in increments from 1 in to 5.5 in (2.55 cm to 13.97 cm)	Foot-operated deck height adjustment. 1/4in increments from 1 in to 5.5 in (2.55 cm to 13.97 cm)
	Blades	Heavy-duty, heat-treated, high-lift steel Fusion™ blades. 60 in: 20.50 in x 3.00 in x .250 in blade, extra high sail 66 in: 22.50 in x 3.00 in x .250 in blade, extra high sail 72 in: 24.50 in x 3.00 in x .250 in blade, extra high sail	Heavy-duty, heat-treated, high-lift steel Fusion™ blades. 48 in: 16.5 in x 2.5 in x .20 in 54 in: 18.5 in x 2.5 in x .20 in 60 in: 20.5 in x 2.5 in x .20 in
	Spindle Housing	Ductile iron casting with steel shafts and sealed ball bearings	Ductile iron casting with steel shafts and sealed ball bearings
	Blade Tip Speed	Side-Discharge Rear-Discharge 60 in: 18,630 fpm 60 in: 18,630 fpm 66 in: 18,230 fpm 72 in: 18,040 fpm	Side-Discharge Rear-Discharge 48 in: 18,580 fpm 54 in: 18,580 fpm 54 in: 18,340 fpm 54 in: 18,580 fpm 60 in: 18,410 fpm 60 in: 18,410 fpm
	Seat	Super deluxe seat with armrests. Fore and aft adjustment. OR Molded vinyl suspension seat with armrests. Fore and aft adjustment.	Deluxe vinyl seat with armrests. Fore and aft sliding adjustment.



Trim**S**tar

68

TRACTION DRIVE SYSTEM	Warranty	2 year, 1200 hour - limited 5 year, 500 hour - limited Lifetime, frame and leading edge of deck - limited	2 year, parts and labor - limited Lifetime, leading edge of deck - limited
	Engine Configurations	22hp Kawasaki FX691 23.5hp Kawasaki FX730	14.5hp Kawasaki FS481 18.5hp Kawasaki FS600 15hp Kawasaki FS541 23hp Kawasaki FS691 (Electric Start)
	Air Filter	Heavy-duty air cleaner to extend the service interval for excessive, dirty applications and improved performance	Dual element
	Park Brake	Patented, integrated into steering levers	Hand operated
	Drive Tires	52 in: 24 x 9.5 – 12, turf tread 60 in: 24 x 12 – 12, turf tread	36 in: 18 x 6.50 – 8, turf tread 48-54 in: 20 x 10 – 10, turf tread
TRAC	Caster Tires	13 x 6.5 – 6, rib tread	11 x 4 – 4, smooth, semi-pneumatic
	Fuel Capacity	6.8 US gal (25.74 L)	3.4 US gal (12.9 L)
	Drive System	Dual hydrostatic integrated transmissions. Parker HTE10 transmissions with variable displacement piston pumps driving a commercial wheel motor.	Dual hydrostatic. Hydro-Gear ZT 2800.
	Ground Speed	Forward 0-9 mph (0-14.5 kph) Reverse 0-5 mph (0-8 kph)	Forward 0-6.3 mph (0-10.1 kph) Reverse 0-2 mph (0-3.2 kph)
	Cutting Widths	52" & 60" Side-discharge	36", 48" & 54" Side-discharge
	Discharge Chute	High density, rubberized	High density, rubberized
MOWING DECKS	Deck System	Foot-operated deck height adjustment. 1/4in increments from 1 in to 5.5 in (2.55 cm to 13.97 cm)	Hand-operated deck height adjustment. 1/4in increments from 1.5 in to 4.5 in (3.81 cm to 11.43 cm)
	Blades	Heavy-duty, heat-treated, high-lift steel blades. 52 in: 17.9 in x 2.5 in x .20 in 60 in: 20.9 in x 2.5 in x .20 in	Heavy-duty, heat-treated, 10B38 steel blades 36 in Deck: 20.5 in x 2.50 in x .204 in RH blade 13.75 in x 2.50 in x .204 in LH blade 48 in Deck: 16.5 in x 2.50 in x .204 in 54 in Deck: 18.5 in x 2.50 in x .204 in
	Spindle Housing	Ductile iron casting with steel shafts and sealed ball bearings	Aluminum casting with steel shafts and sealed ball bearings
	Blade Tip Speed	Side-Discharge 52 in: 17,710 fpm 60 in: 18,410 fpm	36 in: 18,400 fpm 48 in: 18,600 fpm 54 in: 18,920 fpm
	Seat	Deluxe vinyl seat with armrests. Fore and aft sliding adjustment.	None

Full spec sheets availabe at www.hustlerturf.com





	Warranty	OR 4 year, 800 hour - residential limited 2 year, 800 hour - commercial limited	OR 4 year, 400 hour - residential limited 1 year, 400 hour - commercial limited
TRACTION DRIVE SYSTEM		Lifetime, frame and leading edge of deck - limited	Lifetime, frame and leading edge of deck - limited
	Engine Configurations	19hp Kawasaki FX600 23.5hp Kawasaki FX730 22hp Kawasaki FX691	22hp Kawasaki FS651V 23hp Kawasaki FS691V 24hp Kawasaki FS730V
	Air Filter	Heavy-duty air cleaner to extend the service interval for excessive, dirty applications and improved performance	Dual element
	Park Brake	Patented, integrated into steering levers	Patented, integrated into steering levers
	Drive Tires	36 in: 20 x 8 – 10, turf tread 42 in: 20 x 10 – 10, turf tread 54 in: 20 x 12 – 10, turf tread 48 in: 20 x 10 – 10, turf tread 60 in: 20 x 12 – 10, turf tread	48 in: 20 x 10 - 10, turf tread 54 & 60in: 20 x 12 - 10, turf tread
	Caster Tires	13 x 5 – 6, rib tread	13 x 5 – 6, rib tread
	Fuel Capacity	36" & 42" 4.2 US gal (15.89 L) 48",54" & 60" 6.8 US gal (25.7 L)	6.8 US gal (25.7 L)
	Drive System	Dual hydrostatic. Commercial-duty Hydro-Gear ZT 3100	Dual hydrostatic. Commercial-duty Hydro-Gear ZT 3100.
	Ground Speed	36" & 42" Forward 0-7.5 mph (0-12.1 kph) Reverse 0-4.5 mph (0-7.2 kph) 48", 54" & 60" Forward 0-8 mph (0-12.9 kph)	Forward 0-8 mph (0-12.9 kph) Reverse 0-5 mph (0-8 kph)
	Cutting Widths	36", 42", 48", 54" & 60" Side-discharge	48", 54" & 60" Side-discharge
	Cutting Widths Discharge Chute	36", 42", 48", 54" & 60" Side-discharge High density, rubberized	48", 54" & 60" Side-discharge High density, rubberized
			, ,
OWING DECKS	Discharge Chute	High density, rubberized Foot-operated deck height adjustment. 1/4in increments	High density, rubberized Foot-operated deck height adjustment. 1/4in increments from
MOWING DECKS	Discharge Chute Deck System	High density, rubberized Foot-operated deck height adjustment. 1/4in increments from 1.5 in to 4.5 in (3.81 cm to 11.43 cm) Heavy-duty, heat-treated, high-lift steel Fusion™ blades. 48 in: 16.5 in x 2.5 in x .20 in 54 in: 18.5 in x 2.5 in x .20 in	High density, rubberized Foot-operated deck height adjustment. 1/4in increments from 1.5 in to 4.5 in (3.81 cm to 11.43 cm) Heavy-duty, heat-treated, low-lift steel blades 48 in: 16.5 in x 2.5 in x .20 in 54 in: 18.5 in x 2.5 in x .20 in
MOWING DECKS	Discharge Chute Deck System Blades	High density, rubberized Foot-operated deck height adjustment. 1/4in increments from 1.5 in to 4.5 in (3.81 cm to 11.43 cm) Heavy-duty, heat-treated, high-lift steel Fusion™ blades. 48 in: 16.5 in x 2.5 in x .20 in 54 in: 18.5 in x 2.5 in x .20 in 60 in: 20.5 in x 2.5 in x .20 in	High density, rubberized Foot-operated deck height adjustment. 1/4in increments from 1.5 in to 4.5 in (3.81 cm to 11.43 cm) Heavy-duty, heat-treated, low-lift steel blades 48 in: 16.5 in x 2.5 in x .20 in 54 in: 18.5 in x 2.5 in x .20 in 60 in: 20.5 in x 2.5 in x .20 in
MOWING DECKS	Discharge Chute Deck System Blades Spindle Housing	High density, rubberized Foot-operated deck height adjustment. 1/4in increments from 1.5 in to 4.5 in (3.81 cm to 11.43 cm) Heavy-duty, heat-treated, high-lift steel Fusion™ blades. 48 in: 16.5 in x 2.5 in x .20 in 54 in: 18.5 in x 2.5 in x .20 in 60 in: 20.5 in x 2.5 in x .20 in Aluminum casting with steel shafts and sealed ball bearings 36 in: 18,400 fpm 42 in: 18,400 fpm 60 in: 18,410 fpm	High density, rubberized Foot-operated deck height adjustment. 1/4in increments from 1.5 in to 4.5 in (3.81 cm to 11.43 cm) Heavy-duty, heat-treated, low-lift steel blades 48 in: 16.5 in x 2.5 in x .20 in 54 in: 18.5 in x 2.5 in x .20 in 60 in: 20.5 in x 2.5 in x .20 in Aluminum casting with steel shafts and sealed ball bearings 48 in: 18,600 fpm 54 in: 18,910 fpm



Raptor

70

TRACTION DRIVE SYSTEM	Warranty	3 year, no hour limit - residential limited	3 year, no hour limit - residential limited
	Engine Configurations	15hp Kawasaki FR541V 18hp Kawasaki FR600V 21.5hp Kawasaki FR651V	21.5hp Kawasaki FR651V 23hp Kawasaki FR691V
	Air Filter	Air cleaner for excessive, dirty applications and improved performance	Air cleaner for excessive, dirty applications and improved performance
	Park Brake	Patented, integrated into steering levers	Patented, integrated into steering levers
	Drive Tires	18 x 8.50 – 8, turf tread (42", 48") 18 x 9.50 – 8, turf tread (54")	18 x 8.50 – 8, turf tread
	Caster Tires	11 x 4 – 5, rib tread	11 x 4 – 5, rib tread
	Fuel Capacity	2.1 US gal (7.95L)	3 US gal (11.36L)
	Drive System	Dual hydrostatic. Hydro-Gear EZT Transmissions.	Dual hydrostatic. Hydro-Gear EZT Transmissions.
	Ground Speed	Forward 0-7 mph (0-11.3 kph) Reverse 0-4 mph (0-6.4 kph)	Forward 0-6 mph (0-9.7 kph) Reverse 0-4 mph (0-6.4 kph)
	Cutting Widths	42", 48" & 54" Side-discharge	42" & 52" Side-discharge
MOWING DECKS	Discharge Chute	High density, rubberized	High density, rubberized
	Deck System	Hand-operated deck height adjustment. 1/4in increments from 1.0 in to 4.5 in (2.54 cm to 11.43 cm)	Hand-operated deck height adjustment. 1/2in increments from 1.5 in to 4.5 in (3.8 cm to 11.43 cm)
	Blades	Heavy-duty, heat-treated, low-lift steel blades 42 in: 2 - 20.50 in x 2.50 in x .20 48 in: 3 - 16.50 in x 2.50 in x .20 54 in: 3 - 18.50 in x 2.50 in x .20	Heavy-duty, heat-treated, low-lift steel blades 42 in: 2 - 20.50 in x 2.25 in x .188 52 in: 3 - 17.86 in x 2.25 in x .188
≥	Spindle Housing	Die cast aluminum housing, 1 in (2.5 cm) diameter	Die cast aluminum housing, .76in (1.93 cm) diameter
	Blade Tip Speed	42 in: 18,100 fpm 48 in: 18,600 fpm 54 in: 18,400 fpm	42 in: 16,700 fpm 52 in: 16,600 fpm
	Seat	Molded-vinyl seat. Fore and aft adjustment. Seat-pan suspension springs standard.	Molded-vinyl seat. Fore and aft adjustment. Seat-pan suspension springs standard.

Full spec sheets availabe at www.hustlerturf.com

AFTERMARKET MAKE THE MOST OF YOUR HUSTLER.



Ask your Hustler dealer for replacement blades (which come standard from the factory).







