




Craftmanship, Technology & Quality

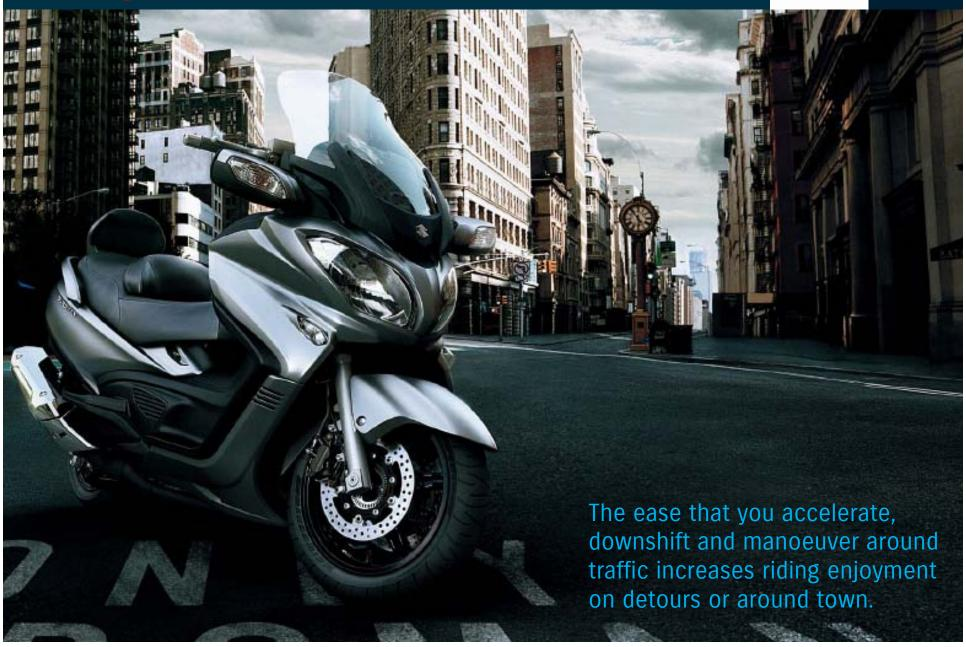






SUZUKI

Riding Enjoyment








- Slim, sharply styled multi-reflector headlights
- LED position lights
- Mirror mounted turn signals



- New sophisticated styling
- High visibility multi-reflector taillights





Refined Instrumentation & Controls





- Instrumentation and controls have a refined clean look
- Understated shapes and colours
- Symmetrical appearance



Refined Instrumentation & Controls



Way of Life!

- Large analog speedometer and tachometer
- Information display with odometer, twin trip meters, fuel consumption, fuel level, clock, coolant temperature, thermometer, oil level, oil change reminder, drive mode, manual mode gear position and Eco Drive indicator




Engine & Transmission Features





- High performance liquid cooled, DOHC, 8-valve 638 cc, parallel twin cylinder engine
- 360° crankshaft with dual counterbalancers
- Advanced fuel injection with P-AIR, catalyzer and O2 feedback systems
- Electronically controlled CVT with 2 fully automatic modes (Drive and Power) and manual mode



Engine & Transmission Refinements



Way of Life!

 Refined transmission settings and reduced mechanical loss has reduced emissions and provided a 15% reduction in fuel consumption when in Drive mode.

 Updated CVT with new clutch plate design reduces drag by 35%



Sleek Exhaust System





- New sleek looking exhaust system with triangle section muffler
- Engineered to keep emissions low with 02 sensor and catalyst



Balanced Engine/Chassis





- Tubular steel frame and aluminum-alloy swingarm
- Engine and transmission positioned for balance and agility
- Long 1595 mm wheelbase from earlier Burgmans for a smooth controllable ride
- Sportier bodywork with slimmer tail section







- 50L illuminated underseat compartment
- Cable lock for securing helmets to outside
- Three compartments below the handlebars
- DC power outlet









- Windscreen shape provides great wind protection
- Electrically adjustable to match rider height
- Rear view mirrors can be retracted electrically for tight parking spaces







- Optimuly sized and thickly padded seats for two-up riding comfort
- Adjustable rider backrest for added comfort
- Passenger backrest provides comfort and security



50 mm adjustable range



Comfort





- Electric rider and passenger seat heaters
- Handlebar grip heaters



Switch located at front panel, near ignition switch



Switch located at left handlebar





- Updated front brake with dual floating discs
- Rear brake disc
- Parking brake lever relocated for convenient operation











- Antilock braking system maximizes rider control by preventing the wheels from locking when braking hard
- Weight of new ABS control unit reduced by 55%



Accessories





- 47 L top case with backrest (remove existing backrest)
- Top case bracket and adaptor
- Pillion handle cover
- Side visor
- Chrome reflector rings
- Chrome side stand
- Chrome master cylinder cap
- Pillion handle hook
- Chrome front garnish









